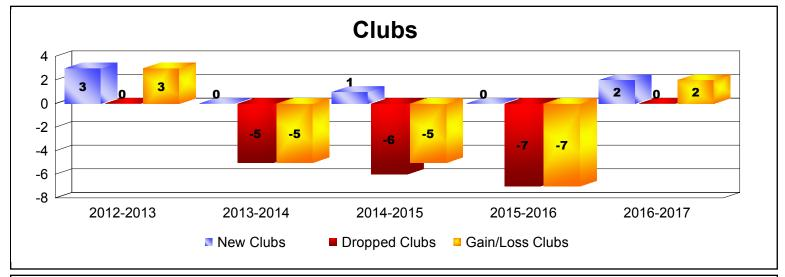
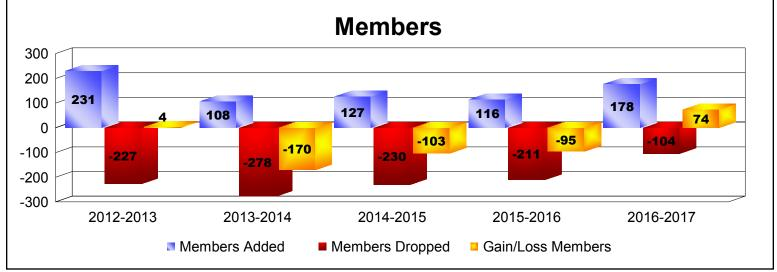
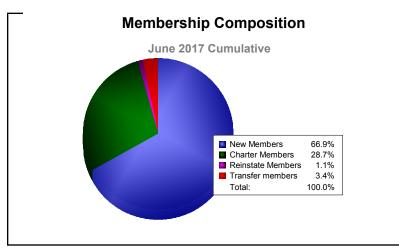
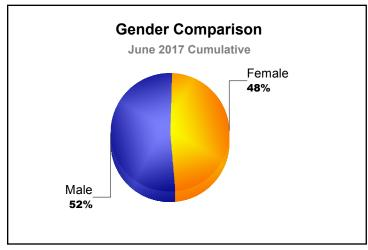
District 126 As of June 2017 Cumulative

Year	New Clubs	Dropped Clubs	Gain/ Loss Clubs	New Members	Charter Members	Reinstate Members	Transfer Members	Total Member Added	Total Members Dropped	Gain/ Loss Members
2012-2013	3	0	3	137	88	4	2	231	-227	4
2013-2014	0	-5	-5	73	15	16	4	108	-278	-170
2014-2015	1	-6	-5	98	22	4	3	127	-230	-103
2015-2016	0	-7	-7	100	5	7	4	116	-211	-95
2016-2017	2	0	2	119	51	2	6	178	-104	74
Average	1	-4	-2	105	36	7	4	152	-210	-58









MBR0065 Page 1 of 1 7/21/2017 12:49:52PM